# We're Different, We're the Same


## Lesson Objectives:

At the end of the lesson, the students will be able to listen and respond verbally to informative texts in which they name differences and similarities between themselves and others.


# **Teacher Activity:**

### Please review the background vocabulary with the students.

1. **Same:** Something like another thing. (Teacher may show two objects that are the same as an example)



2. **Different:** Something is not the same as something else or is unlike it. (Teacher may show two objects that are different as an example)




#### Setting the Purpose:

Teachers, please show the book that they will be reading today. Please do not pre-read the book with the class; we want the story to be as engaging as possible for the kids when the volunteers read it.

Lead-in questions for the students:

- 1. Can you predict what this book will be about based on the cover?
- **2.** This book is called "We're Different. We're the Same." What is one thing that makes you different or unique?
- **3.** Turn to your neighbor. Can you find one thing that is similar between you two? What makes you alike?



### **Volunteer Activity:**

Note to volunteer readers: It can sometimes be a challenge to hold preK children's attention for a full 30 minutes. Please don't feel obligated to stay the entire 30 minutes.

- 1. Before beginning the story, tell the students you have some questions you would like them to think about while listening:
  - a. How did characters in the story show difference?
  - b. How did characters in the story show they were the same?
- 2. Read the story all the way through without stopping.
- **3.** After you read the story, ask the following questions using the cooperative learning discussion format.

#### **Volunteer Questions:**

- 1. How were characters in the story different?
- 2. How were characters in the story alike or show they were the same?
- 3. Reread the 2<sup>nd</sup> to last page of the book with the picnic scene. Ask students how being different can be fun.
- 4. Ask students: Is there a kind thing they can do or say to someone different from them?
- 5. How can we show kindness to everyone?